

Description

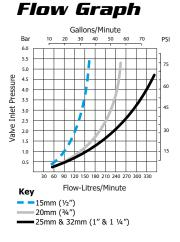
**Megaflow trough valves** are float operated valves for use in automatic filling of water troughs. The valve is configured for **underwater mounting only**. The float is connected to the valve with a nylon cord, this operates a pilot valve, when the water level drops, the pilot valve is opened and the main diaphragm valve is activated. Megaflow is a good choice where its **high flow**, compact, robust, non corrosive construction is beneficial.

## Applications

Maintaining water levels in:

• Animal drinking troughs

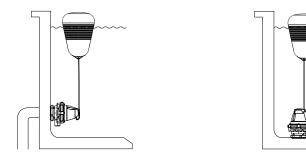
• Water storage tanks

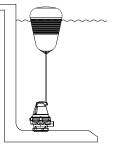


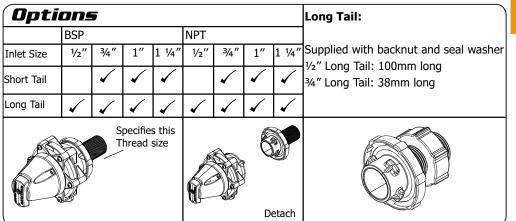
## Features

- High flow
- Compact robust construction
- 20-60mm (¾" 2½") water level differential (increases as water pressure increases)
- Positive on/off operation
- Lock off with cord lock
- 0.3 10 bar (5 150 P.S.I.) pressure rating
- Inlet filter
- Constructed from corrosion resistant materials
- Under water installation helps avoid freezing
- Valve is less prone to stock damage









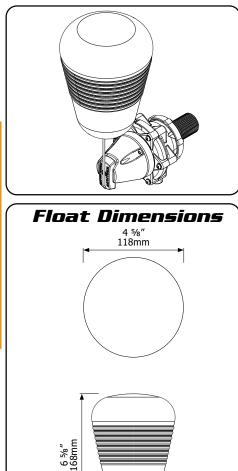
MEGAFLOW TROUGH VALVE SPECIFICATION								
PRODUCT	CODE	INLET SIZE	CODE	OPTIONS	CODE			
Megaflow	MFV	1⁄2" bsp/npt	15	Detach Base	D			
Trough Valve		34" bsp/npt	20	Long Tail Thread	LT			
		1" bsp	25					
		1″ npt	1					
		1 ¼″ bsp	32					
		1 ¼″ npt	114					
(e.g) A Megaflow Trough Valve with: <sup>3</sup> / <sub>4</sub> " bsp inlet thread, detach base, long tail thread has the following spec number: MFV 20 D LT NOTE: If no options are specified the standard ones will be supplied								

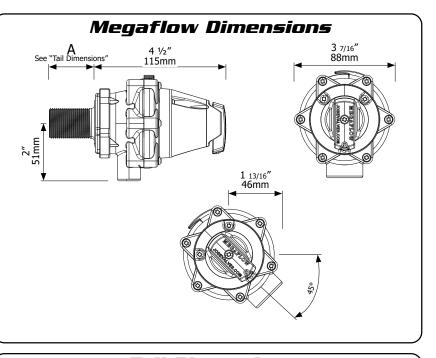
Note: Before using check that under water mounting is allowed by local regulations. Note: Product may differ slightly from these specs due to ongoing product development.

2.1



## MEGAFLOW. TROUGH VALVE

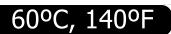




Tail Dimensions					
Dimension A	mm	inches			
20mm (3/4") Short Tail	22	7/8			
25mm (1" ) bsp/npt short tail	22	7/8			
32mm (1 1/4") bsp/npt short tail	25	1			
15mm (1/2") Long Tail	100	4			
20mm (3/4") long tail	38	1 1/2			
25mm (1" )bsp/npt long tail	54	2 1/8			
32mm (1 1/4") bsp/npt long tail	60	2 3/8			

Part Material		Part	Material	
Body	Glass Filled Nylon Actuator Cap		ABS	
White Internal Parts	Acetal	Acetal Detach Locking Ring		
Filter	PP/Nylon	PP/Nylon O'Rings		
Diaphragm	EPDM	Float	HDPE	
Seal	TPU	Seal Washer	LDPE	
Springs, Bolts, Nuts, Pin, Screws	304 Stainless Steel	Float Cord	Polyester	

Maximum Operating Temperature



2.2

## MEGAFLOW TROUGH VALVE PARTS IDENTIFICATION SHEET



CODE

MFP1

MFP2

MFP3

DESCRIPTION

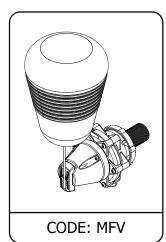
Diaphragm Assembly

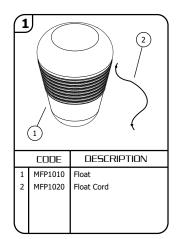
Detach Base Assembly

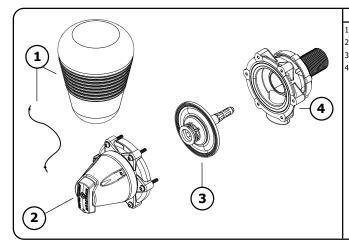
Cap & Actuator Assembly

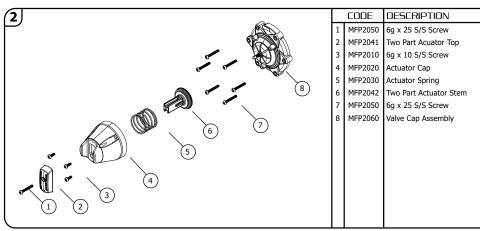
Float Assembly

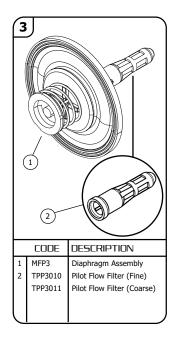


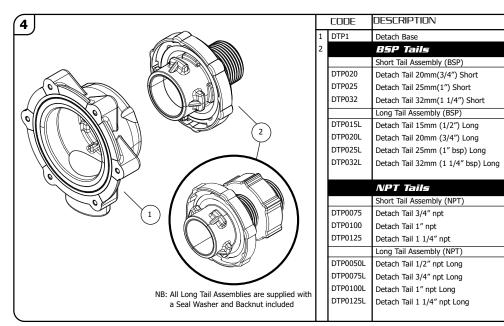












ZOO L / MIN